



Introducing BBJ Select

A new product offering from BOEING BUSINESS JETS


### All the benefits of a BBJ 737-7



Full-sized amenities for superior comfort



15 hours nonstop range



Most reliable aircraft ever produced



Lowest operating costs of any ultra-long range business jet



Custom

216 possible interior layouts

Simple

Single contract with Boeing

Accelerateo

Ready for service sooner



Forward Lounge: Option D Forward Lounge: Option D

Priced option



Preliminary configurations

Private Room: Option B

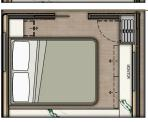






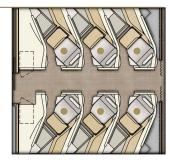


Mid Lounge: Option B



Private Room: Option C

Forward Lounge: Option D SELECT Lie-flat Priced option





Private Room: Option D

Crew Rest

Galley

Forward Lounge

Mid Lounge

Aft Lounge

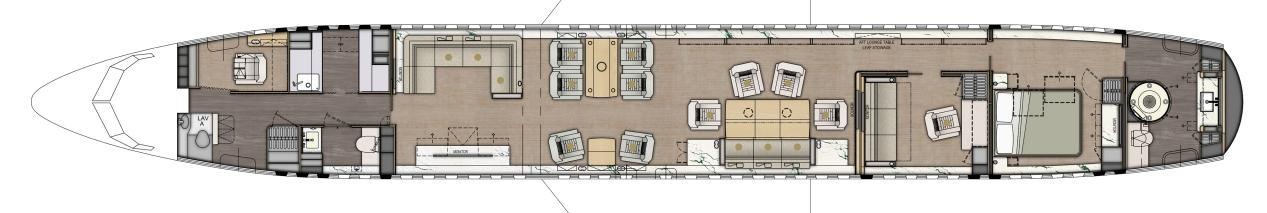
Private Room

Stateroom

Ensuite

Forward Entry

VIP Lav



Forward Lounge: Option B



Aft Lounge: Option B

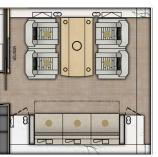


Forward Lounge: Option C

13 to 36 Passengers

Configuration dependent

• Occupiable for taxi, takeoff, and landing





Aft Lounge: Option C

#### A floor plan for every need

The BBJ Select can be configured to suit any mission, from relaxed family travel to productive business flights

# SELECT your style

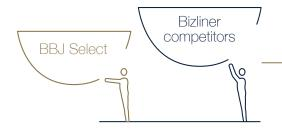


### Operate independently




#### Integrated airstairs

- Stowed beneath the floor to maximize space in the cabin
- Easily deployable from the ground or cabin



#### Accessible baggage

- 40% more baggage volume than other business jets
- No ground equipment required



### Operate confidently



### Backed by an experienced team



The leader in business jetliners for over 25 years Dedicated worldwide VIP fleet support team



Over 40 BBJ 737 interiors completed Auxiliary fuel tank supplier on every BBJ 737

5-year Boeing parts & interior workmanship warranty Comprehensive in-house MRO capability

## SELECT performance

#### BBJ Select Range 15 hours nonstop

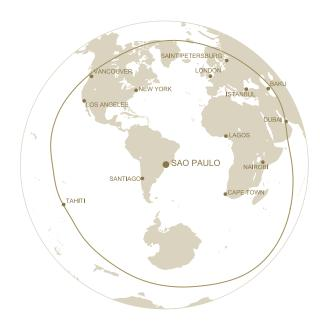














SNGAPORE SYDNEY CAPE TOWN
---------------------------

Maximum Cruise Altitude	41,000 ft	Takeoff Field Length <sup>1</sup>	7,200 ft (2,200 m)	Cabin Area	884 ft²   82.13 m²	Cabin Width	11 ft 7 in   3.53 m
Typical Cruise Speed	0.79 Mach	Landing Field Length <sup>2</sup>	4,100 ft (1,219 m)	Cabin Length	85 ft 8 in   26.1 m	Baggage Qty	54 checked bags
Maximum Cabin Altitude	6,500 ft	Operating Costs	\$5,235 per hour	Cabin Height	7 ft 1 in   2.16 m	Range	6,450 nmi   11,945 km

